



LED Down Light EC Series



















Modell	Leistung	Lumen	Verdunklung	Produktgröße	Lochgröße
Model	Power	Lumen	DIM	Product size	Cutout
LP-DL12EC01-Y	• 12W	1020LM	NN	Ø166x25mm	<u>♣</u> 105-150mm
LP-DL24EC01-Y	• 24W	2000LM		Ø219x25mm	♣ 150-210mm





LED Down Light EC Series





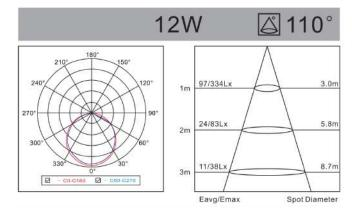


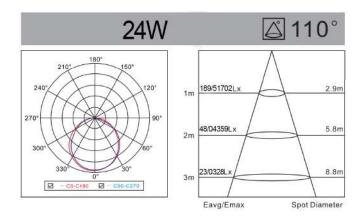












Product Overview

Energy efficiency class	A+	
PF	>0.5	
CCT(K)	4000 -6500 K	
CRI(Ra)	>80	
Voltage (V)	220-240 V / 50 Hz	
Lifespan (hrs)	30000/100000 SwitchingCycles	
Working Temperature (C)	-15 - 50 C	
Storage Temperature (C)	-15 - 50 C	
•		

Page 2 of 4





LED Down Light EC Series















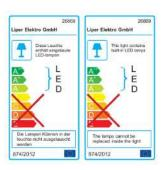
* Do not use in close luminaire

Technical Drawings

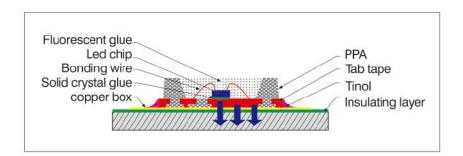




Energy Label



SMD breakdown drawing







LED Down Light EC Series

































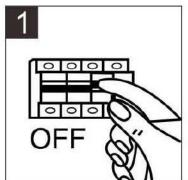


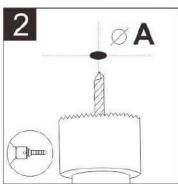


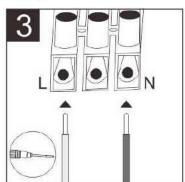


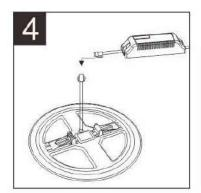




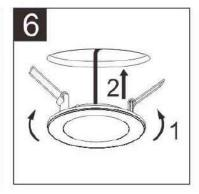


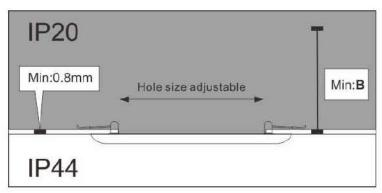


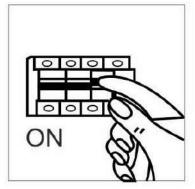












Based on actual product purchased