



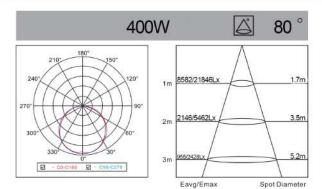


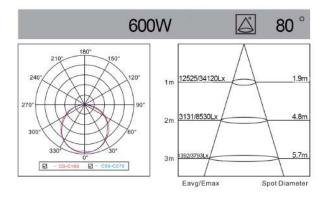


Modell	Leistung	Lumen	Eindringschutz	Produktgröße
Model	Power	Lumen	IP	Product size
LPFL-400M01	 400W 500W 600W	39500LM	65	Ø573x73x490mm
LPFL-500M01		49700LM	65	Ø573x73x600mm
LPFL-600M01		59500LM	65	Ø573x73x700mm

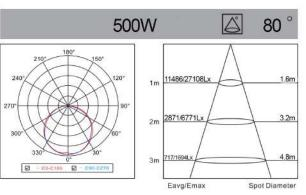












Product Overview

•

Energy efficiency class	A+
PF	>0.6
CCT(K)	3000K/4000K/6500K
CRI(Ra)	>85
Voltage (V)	AC220-240
Frequency(Hz)	50/60
Lifespan (hrs)	30000/100000 SwitchingCycles
Working Temperature (C)	-45~50
Storage Temperature (C)	-45~50





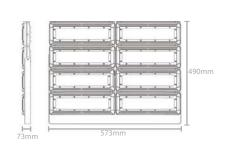


Physical data

Weight(g)	6350g/7550g/8750g
Designed for optimum use in non standard conditions	No
Single packaging type	BOX
Single package dimensions (L x W x H)(mm)	600x520x85/1Pcs 600x620x85/1Pcs 600x720x85/1Pcs

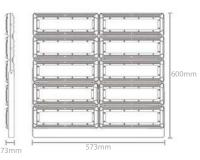
* Do not use in close luminaire

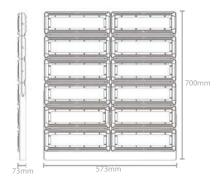
Technical Drawings



Energy Label







SMD breakdown drawing

